
THE AMAZING RACE TO COMPLETE ENROLLMENT IN VOICE

Building a healthy nation through research

BRODIE DANIELS
ON BEHALF OF THE MRC CTU
HIV PREVENTION RESEARCH UNIT
SOUTH AFRICAN
MEDICAL RESEARCH COUNCIL

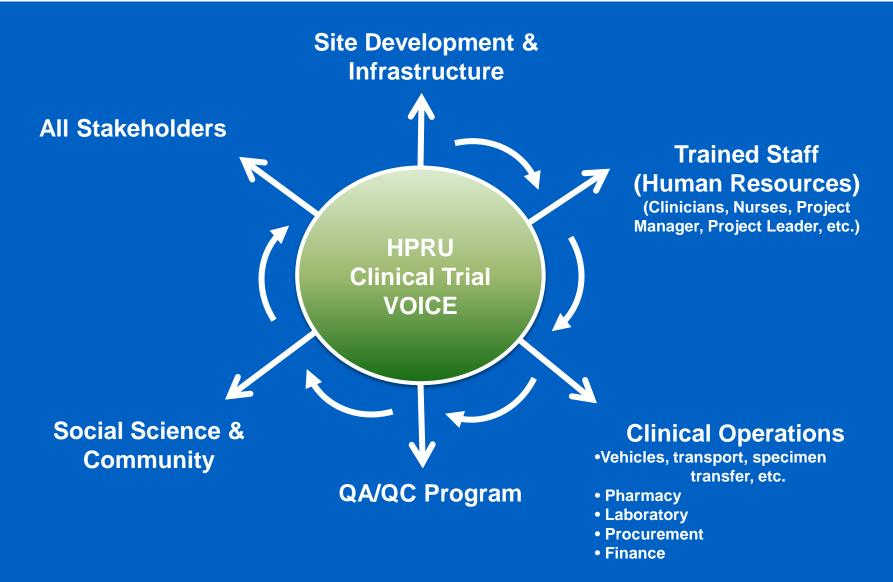
MTN REGIONAL MEETING
CAPE TOWN 14th OCTOBER 2011







HPRU CLINICAL TRIAL ACTIVITIES





HPRU VOICE CLINICAL TRIAL SITES

Building a healthy nation through research



- •BOTHA'S HILL N= 375
- •CHATSWORTH N= 415
- •ISIPINGO N= 450
- •OVERPORT N= 230
- •TONGAAT N= 415
- •UMKOMAAS N= 365
- •VERULAM N= 450

TOTAL = 2700



VOICE ORIGINAL ACCRUAL TARGET

SITE	ORIGINAL ACCRUAL TARGET	AMENDED (DAIDS)
BOTHA'S HILL	350	415
CHATSWORTH	400	415
ISIPINGO	450	450
OVERPORT	400	225
TONGAAT	400	415
UMKOMAAS	300	365
VERULAM	400	415



ACCRUAL STRATEGIES

- Monitoring of field staff activities on weekly basis
 - Expected 5 recruitment/day/staff
 - Identify challenges e.g. participant committing but not showing up,
 vehicle sent to pick-up point for participants living in the same area
- Peer Educator
 - Identify "good" participants to become peer educators to educate and recruit participants
 - Drivers assisted with recruitment
- CWG Accrual discussed with community
- Participants Requested participants to bring their friends and neighbors for education
- Late Clinics
- Saturday Clinics
- Hiring of more staff



MONITORING FIELD ACTIVITIES FOR ACCRUAL

CRS Name :	VERUL	АМ	Week Date:								
		NO. SCR BY NAME OF F	TELDWORKERS	NO. SCR BY WALK INS, PEER, CWG							
DATE	TOTAL	Lindiwe & Philisiwe	Sibusiso	WALK IN	PEER ED.	OTHER	REF.				
11-Apr-11	8	5	0	3	0	0	0				
12-Apr-11	16	4	1	2	0	8	1				
13-Apr-11	9	6	3	0	0	0	0				
14-Apr-11	3	2	0	1	0	0	0				
15-Apr-11	6	2	0	4	0	0	0				
TOTAL	42	19	4	10	0	8	1				
AVERAGE	8.4	3.8	0.8	2	0	1.6	0.2				
PERCENTAGE	100%	45.24	9.52	23.81	0.00	19.05	2.38				



KEEPING AN EYE ON ACCRUAL

STUDY - SITE	Accum. Totals	07-Jan-11	14-Jan-11	21-Jan-11	28-Jan-11	04-Feb-11	11-Feb-11	18-Feb-11	25-Feb-11	04-Mar-11	11-Mar-11	18-Mar-11
MTN 003 - Chatsworth (Start Date: 10/11/09)											
Screened Part 1	939	2	15	4	21	10	15	13	21	34	18	39
Screened Part 2	467	2	4	5	4	6	4	9	8	11	16	12
Enrolled (1st enrollment: 24/11/09)	419	0	8	4	3	3	2	4	7	9	9	15
Cumulative/ Target enrollment	419/415	230	238	242	245	248	250	254	261	270	279	294
No. followed up		1	79	35	33	72	43	69	92	56	76	60
Retention rate		100	100	100	83	94	83	100	100	100	100	100
Exited		0	0	0	0	0	0	0	0	0	0	0
Scheduled Visits/ Actual Visits		81	45	46	92	65	55	47/50	57/59	75/78	45/45	60/72
MTN 003 - Botha's Hill (Start Date: 18/11/09)											
Screened Part 1	1201	12	31	30	17	20	14	23	28	7	33	32
Screened Part 2	637	6	11	14	13	12	14	12	10	13	6	16
Enrolled (1st enrollment: 07/12/09)	383	2	1	9	7	6	7	7	8	9	7	7
Cumulative/ Target enrollment	383/375	219	220	229	236	242	249	256	264	273	280	287
No. followed up		60	66	56	34	42	42	62	56	47	55	69
Retention rate		100	98	71	80	98	100	95	94	82	89	90
Exited		0	0	0	0	0	0	0	0	0	0	0
Scheduled Visits/ Actual visits		82	73	56	60	56	89	65	77	51	93	exp = 100
MTN 003 - Verulam (Start Date: 15/02/10)												
Screened Part 1	1372	5	25	38	33	22	47	57	53	31	36	55
Screened Part 2	771	7	5	13	11	14	16	27	20	17	23	25
Enrolled	450	5	2	3	9	8	7	14	16	12	10	14
Cumulative/ Target enrollment	450/450	238	240	243	252	260	267	281	297	309	319	333
No. followed up		56	89	69	48	68	48	70	46	58	50	63
Retention rate				85	90	92	92	93	93	93	93	93
Exited		0	0	0	0	0	0	0	0	0	0	0
Scheduled Visits/ Actual visits		73	94	94	56	62	50	49	47	54	52	62



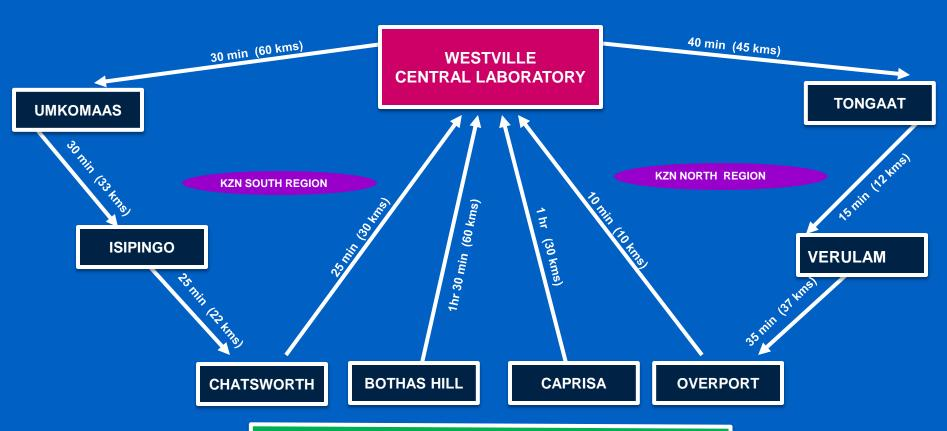
KEEPING AN EYE ON CO-ENROLLMENT

CO-ENROLLMENT VERIFICATION CHECKLIST																								
SITE		HA'S H		CHATSWORTH ISIPINGO				ERPO			DNGA			IKOMA		VERULAM			CAPRISA					
DATE	SCR	ENR	F/UP	SCR	ENR	F/UP	SCR	ENR	F/UP	SCR	ENR	F/UP	SCR	ENR	F/UP	SCR	ENR	F/UP	SCR	ENR	F/UP	SCR	ENR	F/UP
01-Mar-11	6	4	8	7	0	7	10	1	14	13	2	2	10	2	8	5	1	13	16	2	18	14	3	6
02-Mar-11	8	1	13	9	1	13	22	4	19	13	1	5	9	1	10	17	1	8	14	3	17	14	3	6
03-Mar-11	7	1	11	16	6	10	18	6	10	18	0	5	11	2	13	16	1	6	10	3	15	5	3	6
04-Mar-11	9	2	7	11	1	12	10	4	16	12	0	6	9	2	11	11	1	12	13	3	13	6	2	7
05-Mar-11					0	17			SA	ATURE	AY			0										
07-Mar-11										RPN	MEE.	TING										8		14
08-Mar-11	5	3	16	15	1	14	18	3	15	17	1	13	15	4	17	19	7	11	21	3	13	14	4	14
09-Mar-11	15	2	12	8	3	11	9	4	18	14	2	5	23	1	11	19	6	11	23	1	14	12	4	15
10-Mar-11	21	1	16	21	2	12	22	2	15	16	1	3	11	3	21	12	2	15	17	4	12	7	5	14
11-Mar-11	11	1	11	12	3	10	20	3	17	8	1	9	13	3	20	10	3	12	10	3	14	8	1	13
12-Mar-11	0	0	15				0	0	8				SA	TURD	AY				0	0	6			
14-Mar-11	7	1	12	11	0	13	21	1	17	15	0	6	13	0	13	7	1	11	21	1	14	13	2	12
15-Mar-11	18	2	15	18	2	16	17	2	15	12	1	9	1	2	14	12	1	13	18	3	9	7	1	10
16-Mar-11	11	1	25	7	4	7	18	6	16	10	4	3	12	3	14	18	2	10	15	4	13	6	1	11
17-Mar-11	8	1	8	13	4	11	21	2	17	14	0	12	16	1	15	9	1	9	15	1	13	8	5	12
18-Mar-11	12	2	9	16	5	8	13	2	17	16	3	8	14	3	19	8	1	15	20	5	14	Clir	ic Clo	sed
19-Mar-11												SATUR	RDAY											
21-Mar-11											PU	BLIC H	OLIDA	·Υ										
22-Mar-11	10	2	20	13	5	15	26	2	19	9	1	13	17	3	12	14	4	6	12	2	16	11	3	12
23-Mar-11	10	1	10	15	0	16	12	2	18	12	2	7	9	6	18	28	3	11	14	8	18	12	1	12
24-Mar-11	21	0	15	23	1	9	17	4	19	16	2	9	15	3	14	11	4	9	16	4	14	9	0	6
25-Mar-11	16	5	8	13	5	10	13	4	14	6	0	3	12	0	12	12	0	8	12	3	15	3	0	5
26-Mar-11												SATUF	RDAY											
28-Mar-11	5	7	8	10	2	13	11	1	15	8	2	7	3	4	14	2	3	7	14	4	15	6	2	14
29-Mar-11	18	2	12	16	7	12	16	3	15	7	2	12	9	1	13	5	3	11	12	3	19	6	3	14
30-Mar-11	11	5	15	15	1	17	10	5	17	24	2	4	16	1	13	12	2	12	8	5	21	5	0	7
31-Mar-11	17	1	8	10	4	14	18	3	14	7	1	3	16	0	12	12	0	12	20	4	17	8	1	9



OPERATIONAL STRATEGIES

Building a healthy nation through research



Travel time for KZN South Region 2 hours 30

Specimen in transit after first collection 2hours

Two Trips - 12H 00

16H 30

Sites will call C/LAB or OPS when first batch of samples are ready Dispatch driver from Westville

Two drivers IATA certified to pick up samples from KZN N/S region Unit driver to pick from Botha's Hill

Vehicle equipped to transport infectious specimens Back Up Plans

Sites completing blood draw late –overtime hours arrangement made

Travel time for KZN North Region 2 hours 30 min

Specimen in transit after first collection 1hour 30 min



LABORATORY

Building a healthy nation through research

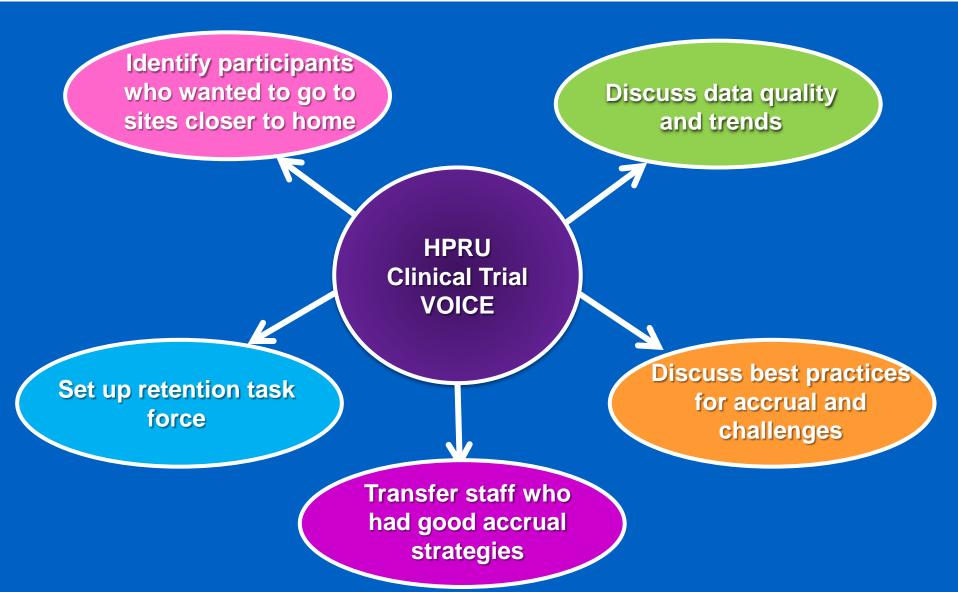
Samples collected more frequently

Turn around time for lab results to be shorter

Staff worked late hours



WEEKLY MEETINGS



GOAL

Building a healthy nation through research

We wanted all HPRU CRS's to meet their target accrual by end of June 2011



ACCRUAL NUMBERS PER SITE

Site	Original Target: September 2010	Target as at 25 January 2011	Revised Target as at 20 May 2011	Total No. Screened: 07 June 2011	Date of First Enrollment	Accrual Target Met	Date Target Met	
South Africa: Durban (MRC)								
- Verulam	400	415	450	1312	09-Mar-10	450	30 MAY 11	1
- Overport	400	225	230	849	09-Mar-10	244	05 MAY 11	
- Botha's Hill	350	415	375	1029	07-Dec-09	383	02 JUN 11	1
- Isipingo	450	450	450	1124	10-Mar-10	451	02 JUN 11	
- Tongaat	400	415	415	1263	09-Mar-10	438	25 MAY 11	1
- Chatsworth	400	415	415	1013	25-Nov-09	419	03 JUN 11	1
- Umkomaas	300	365	365	919	07-Apr-10	365	07 JUN 11	\checkmark
TOTAL	2700	2700		7509		2750	07 JUN 11	

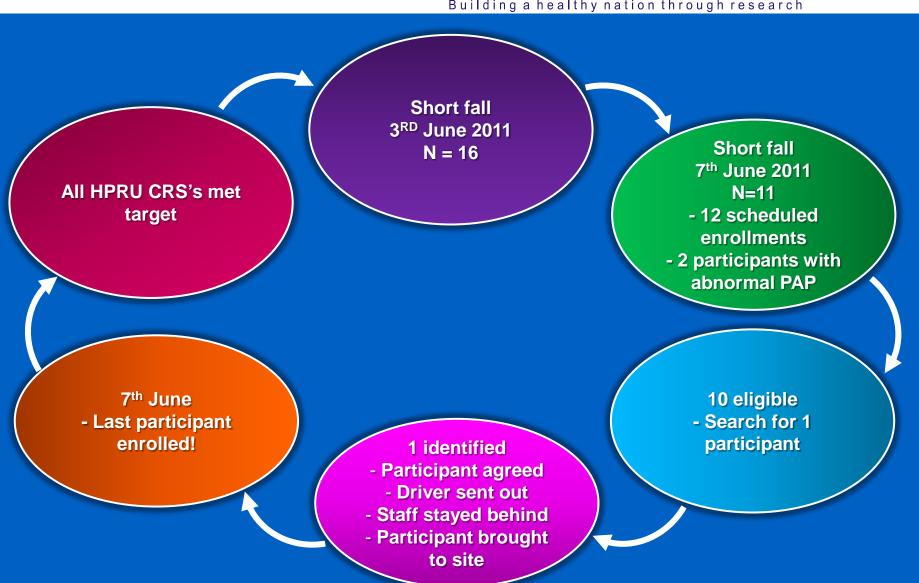


MONITORING CRS TARGETS

- Overport reduced target transferred numbers to another site
- Rotha's Hill, Umkomaas, Verulam, Chatsworth and Tongaat increased target
- CTU PI informed all sites to continue enrollment to meet short falls – but must meet their own target
- Umkomaas 3rd June 2011 short fall of 16 but wanted to meet their target! FHI moved the last day of enrollment to the 7th June 2011!



D-DAY UMKOMAAS-RACE TO MEET TARGET





HOW ALL SITES MET TARGET BUT EXCEEDED 2700 TO 2750

Building a healthy nation through research

Dr. Diffenbach thanked and acknowledged all 320 MRC HPRU staff



Site	Original Target: September 2010	Target as at 25 January 2011	Internal Target as at 20 May 2011	Total No. Screened: 07 June 2011	Date of First Enrollment	Total No. Enrolled: 07 June 2011
South Africa: Durban (MRC)						
- Botha's Hill	350	415	375	1029	07-Dec-09	383
- Chatsworth	400	415	415	1013	25-Nov-09	419
- Isipingo	450	450	450	1124	10-Mar-10	451
- Overport	400	225	230	849	09-Mar-10	244
- Tongaat	400	415	415	1263	09-Mar-10	438
- Umkomaas	300	365	365	919	07-Apr-10	365
- Verulam	400	415	450	1312	09-Mar-10	450
TOTAL	2700	2700		7509		2750



END OF ACCRUAL PARTY





TEAMBUILDING





CONCLUSION

Building a healthy nation through research



"Spectacular achievement is always preceded by unspectacular preparation"

Robert H. Schuller

"Let me tell you the secret that has led me to my goal.

My strength lies solely in my tenacity"

Louis Pasteur



ACKNOWLEDGEMENTS

Building a healthy nation through research

The many women who are participating in VOICE